

eyevis eyeUNIFY VIDEO WALL MANAGEMENT SOFTWARE



NEXT GENERATION VIDEO WALL MANAGEMENT

eyevis™ eyeUNIFY Video Wall Software answers the flexible requirements of modern video walls and information display systems in control rooms, collaboration rooms, board rooms, crisis rooms and corporate signage applications. The software's modular, web-based concept allows for operation across platforms, different operating systems and a freely scalable number of clients.

Compatible with nearly every visual data and video source, eyevis eyeUNIFY Software provides the freedom to capture, display and share visual information across the video wall, control rooms and the entire enterprise.











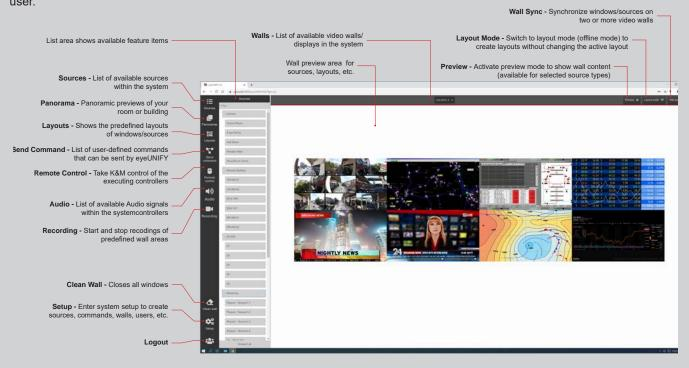






The eyeUNIFY User Interface at a Glance

The responsive web-based graphical user interface can be opened from any device with any browser within the system. After entering your user credentials you will receive an intuitive user interface enabling quick access to all functions assigned to that user. Wall Sync - Synchronize windows/sources on



MANAGEABLE SOURCE TYPES

- Applications: Any type of software running on the wall controllers
- **RGB:** Physical inputs on the controller (HDMI, DP, Analog,
- Browser: For the display of URLs, websites, and various file
- Carousel: Looping sequence of selected available sources
- Clock: Digital clock that can be freely scaled and positioned
- Message Box: Displays definable text messages or RSS feeds

- Genetec Camera: Available Genetec Cameras or sources
- Milestone Camera: Available Milestone Cameras or sources
- RDP: RDP remote sessions displayed directly on the video
- Stream: IP video streams encoded on the controllers or
- NDI Sources: NDI Stream Capture
- eyeUNIFY.cast: Content from workstations connected through the LAN

eveUNIFY HARDWARE ENVIRONMENT



- Highly flexible Video Wall Controller solution
- · Wide range of input connections, large number of outputs
- Simple system architecture
- Expandable for future system upgrades
- High performance
- Different versions available to match every requirement



eyevis Processing Unit EPU-300

- Industrial-standard small form factor PC
- Flexible use as application server for the eyeUNIFY.core or as decoding device for one or several displays in an eyeUNIFY Infinity Wall installation



Leyard/Planar Display Technology

- Industry-leading large format LCD monitors and video wall displays for mission-critical 24/7 applications with tiled bezel widths from 0.88mm
- Premium LED video wall products for seamless display with pixel pitches from 0.6mm.

eyeUNIFY Licence Types & Features at a Glance

eyeUNIFY SURVEILLANCE LICENSE

eyeUNIFY ENTERPRISE LICENSE

eyeUNIFY PROFESSIONAL LICENSE



FREE POSITIONING AND SCALING

Resize and position the content source freely on the desktop area.



Easily save a configuration of sources as a layout. Layouts can be used as a source groups or recalled as a window configuration on the entire video wall.



AUTOMATIC CHANGE OVER

Connections to executor devices can be monitored and linked to actions according to their status, e.g. switch automatically to a backup controller.



FLOW SCHEDULER

Automate the management of your video wall with time-controlled triggers and associated tasks. Opening of sources/layouts, send commands, etc.



LOGGING

The advanced logging provides a comprehensive overview of the activities on your video wall system, such as system events, user accesses and actions.



PANORAMA VIEW

Get an even more intuitive overview by uploading a photo or plan of your room or building and placing your existing video walls and displays on it.



AUTO SOURCE DISCOVERY

Browse your network and automatically include industry standard devices such as IP network camera or video encoders to your source list.



EXTERNAL DEVICE SUPPORT

Automate the management of your video wall and initiate flow processes to control GUDE Power Distribution Units or respond to Schneider I/O boxes



REMOTE DESKTOP PROTOCOL (RDP)

Open and display any MS RDP remote session directly on the video walls and combine with other type of sources in video wall layouts.



REMOTE CONTROL

Access keyboard and mouse control of any controller driving the video walls and displays from any web client.



WALL SYNC

Synchronize two video walls and let them display the same content. Layout changes will automatically be mirrored on the synchronized display wall.



USER MANAGEMENT

Connect eyevis eyeUNIFY Software to your existing LDAP/Active Directory and make use of role based user management and authentication.



MULTI-DISPLAY MANAGEMENT

eyevis eyeUNIFY Software can scale from single screen installations, to multi-screen controllers or distributed video wall systems without limitations.



OPEN INTERFACES

Easily integrate eyevis eyeUNIFY Software into your system architecture and connect existing and new components over the API.



AUDIO MIXER

Control the sound level of any audio channels of the connected sources from any client.



HOTKEY MANAGER

Freely define your individual hotkeys and keyboard shortcuts for every operator workstation and enable immediate operations by pressing a button.



MULTI-LANGUAGE

Choose between English, German, Italian and French. More languages can easily be integrated based on customer's needs.



OFFLINE LAYOUT

Create or to modify a layout offline, that is to say without impacting the video wall display



WEB PAGES AUTO-REFRESH

Parameter the automatic refresh of a Web Page displayed on the video wall, using the Browser type of source.



REMOTE DESKTOP CAPTURE & SOFTWARE KVM

The eyeUNIFY.cast service is a software for remote control, transfer, and distribute desktop content over the network.



REMOTE NDI® SOURCE SUPPORT

NDI-enabled applications connected to the local area network, can be easily added to the list of available input signals.



MILESTONE XPROTECT VMS PLUGIN*

Get seamless control in Milestone XProtect VMS Smart Client through an eyeUNIFY plugin, and include all sources connected to the Milestone server in



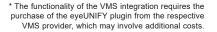
WALL RECORDING

The new recording function enables the recording of predefined display areas or complete video wall systems for future analysis and training.



GENETEC SECURITY CENTER PLUGIN*

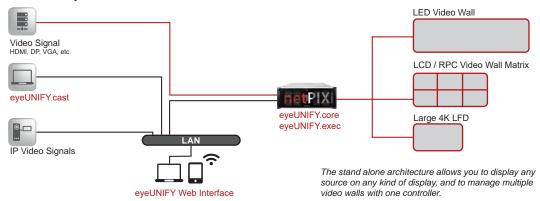
A new Genetec Security Center plugin enables wall management features in the Genetec GUI as well as automated inclusion of Genetec sources in



CONFIGURATIONS EXAMPLES

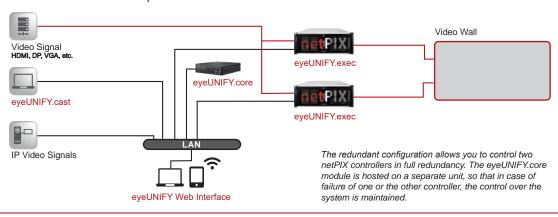
Stand-alone configuration

eyeUNIFY.core and eyeUNIFY.exec on the same controller



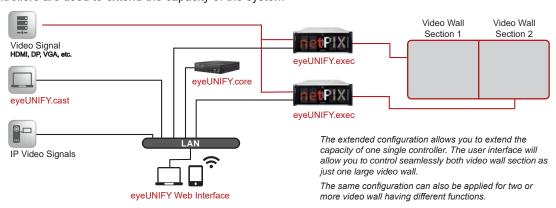
Redundant Configuration

eyeUNIFY.core is executed on a separate control unit



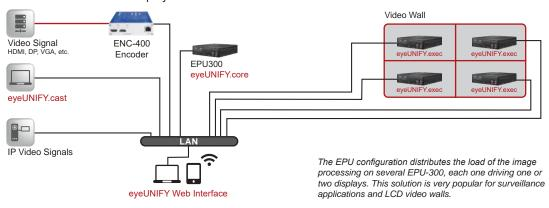
Extended Configuration

Two controllers are used to extend the capacity of the system



EPU Configuration (surveillance applications)

One EPU-300 drives one or two displays



eyeUNIFY Surveillance Licence

With the new eyevis eyeUNIFY Surveillance licence available from version 2.2, we close the gap between video management systrems (VMS) and video wall management.

The first developments behind this type of licence were integrations with the industry's leading video management systems. These plug-ins, available from the respective vendors, allow easy integration of the VMS servers and their sources into the eyeUNIFY environment and, conversely, control of the wall management directly from the GUI of the respective video management system.

After a successful connection of eyeUNIFY with the VMS server, the connected sources and applications are automatically transferred to the eyeUNIFY source lists.

The benefits of eyevis VMS Plugins

- Seamless control of any number of eyevis video walls or displays from the VMS
- VMS users now have direct access to the unique features of eyevis video wall technology
- Display on the video wall of the widest range of security control room sources including:
 - IP & analogue video
 - Workstation graphic sources e.g. access control, alarm monitoring, mapping
 - Web/intranet based data
 - Live TV news feeds
 - RSS news & organisational status feeds
 - Collaborative data from mobile devices such as iPad, Android & phones

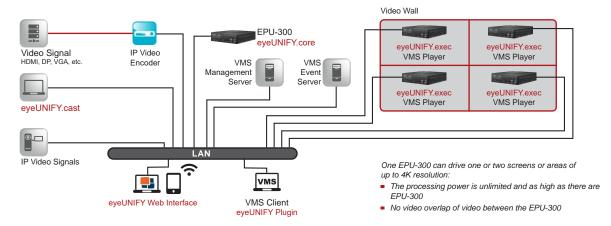


Calderdale Council CCTV Centre, UK



Autoroutes du Maroc Highway Control Centre

Example Configuration



VIDEO MANAGEMENT INTEGRATIONS



